
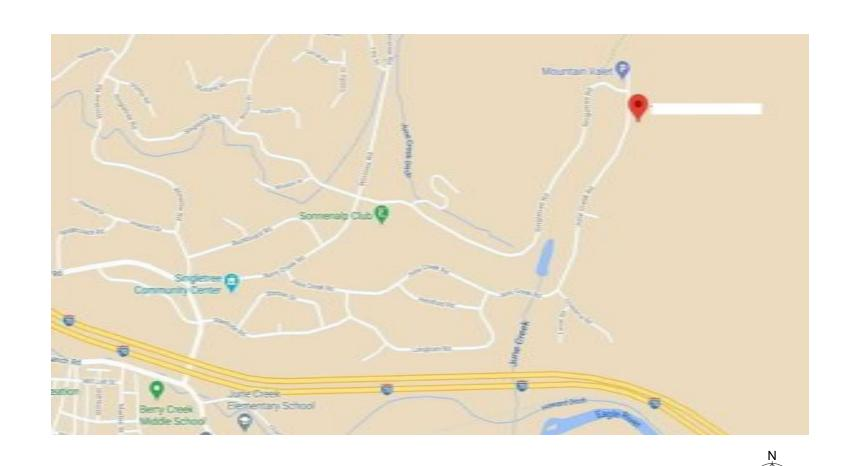
AS-BUILT DOCUMENTATION

Edwards, C0 81632







DRAWING INDEX

BASEMENT REFLECTED CEILING PLAN

FIRST FLOOR REFLECTED CEILING PLAN

SECOND FLOOR REFLECTED CEILING PLAN

COVER

3D VIEWS

3D SECTIONS

SYMBOL LEGEND

BASEMENT PLAN

FIRST FLOOR PLAN

SECOND FLOOR PLAN

EXTERIOR ELEVATIONS

VICINITY MAP SCALE: NTS



COVER

100% SUBMITTAL

SYMBOLS LEGEND

RCP

-			
EXH	EXHAUST VENT	VL ZZZZ	TRACK LIGHT OR VANITY LIGHT
L1 —	CEILING MOUNTED LIGHT FIXTURE	ML 💢	MALL-MOUNTED LIGHT FIXTURE
L —	CEILING MOUNTED	ES X	EMERGENCY EXIT SIGN
-	DIRECTIONAL LIGHT	EL	EMERGENCY EXIT LIGHT
RC -	RECESSED CAN LIGHT	EEL X	EMERGENCY
EYE ©	EYEBALL OR SMALL CAN LIGHT		EXIT LIGHT W/ SIGN
HPL ®	PENDANT LIGHT		LIGHTED
FL	INDIVIDUAL FLUOR. LAY-IN FIXTURE 4 BULB	STAIR STAIR	STAIR SIGN
FL2	INDIVIDUAL FLUOR. HANGING FIXTURE 2 BULB	F \(\sum_{\ \}	FLOOD LIGHT
FL3	INDIVIDUAL FLUOR. FLUSH MOUNT FIXTURE 4 BULB	PC PC	PHOTO CELL
C ©	CAMERA	F1	CEILING FAN
M M	MOTION DET.	F1LK LK	CEILING FAN W/ LIGHT KIT
SUP	SUPPLY VENT	O O	
SUP2	SUPPLY VENT	7-2-6	CEILING HEIGHT AND TRIM 7'-2" ABOVE FLOOR BELOW WITH 6" CROWN MOULDING. NOTE: ALL
RET	RETURN VENT		CEILINGS NOT LABELED ARE PLASTER. CEILINGS SHOWN WITH
RET2	RETURN VENT		A GRID ARE LAY IN ACOUSTICAL TILE
spe	SPEAKER	J	JUNCTION BOX

ELECTRIC

DATA OUTLET

TEL V	TELEPHONE JACK
s ₁ \$	ELECTRIC SWITCH
TV TV	CABLE TELEVISION OUTLET
P1 🕁	DUPLEX RECEPTACLE OUTLET
P3 ()	SPECIAL PURPOSE CONNECTION OR OUTLET
PQ \oplus	QUADRUPLEX RECEPTACLE OUTLET
PF	FLOOR DUPLEX RECEPTACLE OUTLET
PNL	ELECTRIC PANEL
MTR DE	ELECTRIC METER
BUT 🔘	BUTTON SMITCH
DISC _	DISCONNECT SMITCH
LG -G-	GROUND/FLOOR LIGHT
KP KP	KEY PAD

FIRE PROTECTION

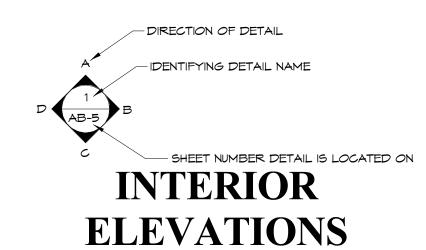
FE		FIRE EXTINGUISHER
FP	FP	FIRE PULL
AS	A	FIRE ALARM (HORN/SRTOBE)
SD	SD	SMOKE DETECTOR
55	SS	SMOKE ALARM SPEAKER
SP	*	SPRINKLER HEAD CEILING MOUNT
SPW		SPRINKLER HEAD WALL MOUNT

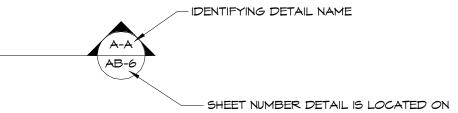
MEP

TH	T	THERMOSTAT	
FD		FLOOR DRAIN	
V HB	v T	VALVE HOSE BIB	
MS	†	WATER SUPPLY	
HEAT	HEATER BOT=12-10	SUSPENDED GAS HEATER	

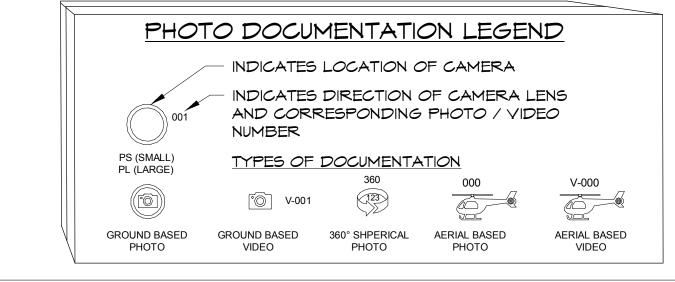
BOLLARD BOLLARD

BOLLARD POT ELEVATION





BUILDING SECTION





RCHITECTURAL AS BUILT

01 100% SUBMISSION SEE COVER SHI

Ed

SYMBOL LEGEND

Designer

Designer

PROJECT MANAGER

PROJECT DIRECTOR

PROJECT NUMBER

SCALE

Author

DRAWN BY

OSL



ARCHITECTURAL AS BUILT Edwards, CO 81632

O1 100% SUBMISSION SEE COVER SHEET

NO. ISSUES / REVISIONS DATE

BASEMENT PLAN

Designer

Designer

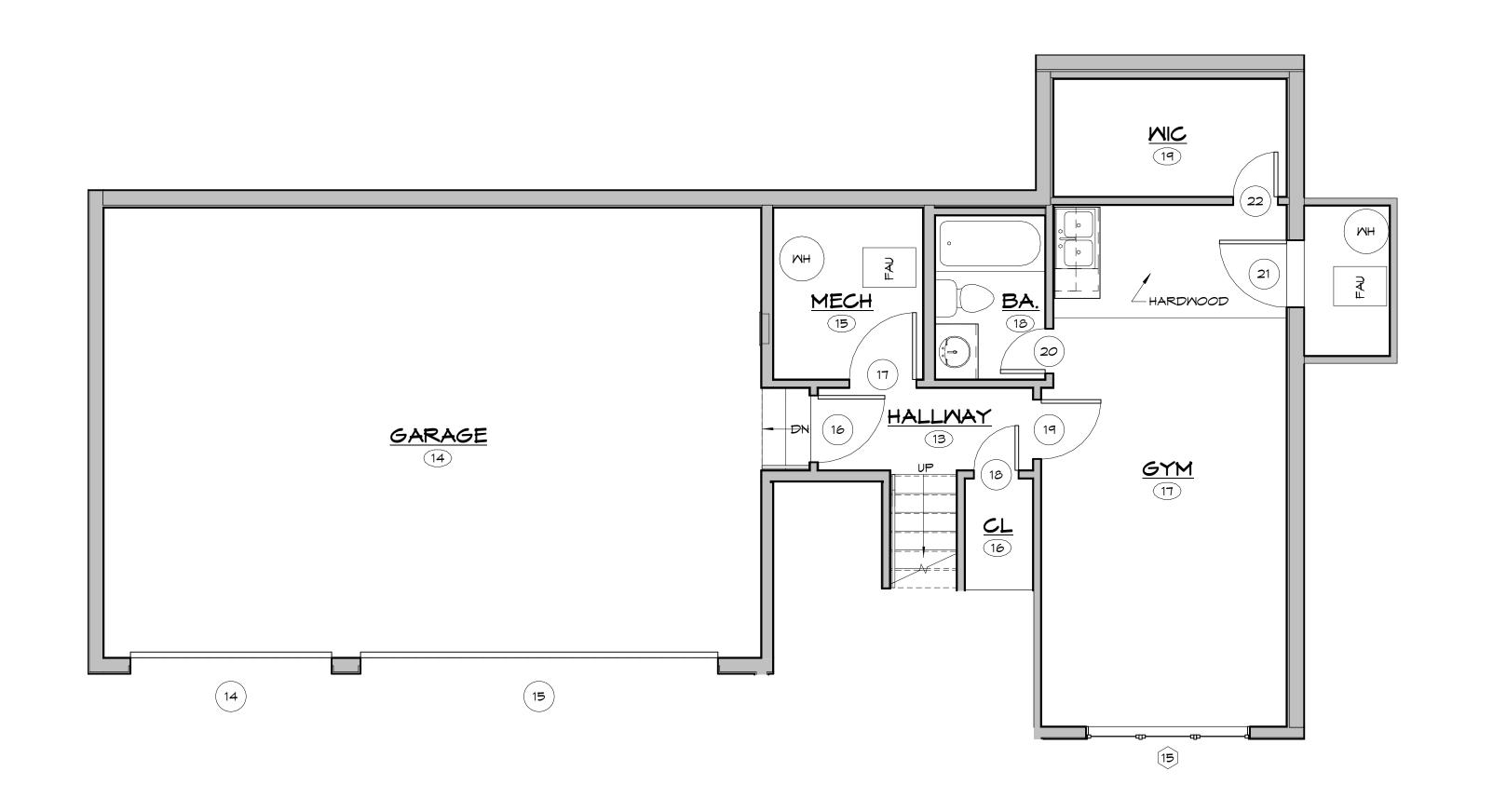
PROJECT MANAGER

PROJECT DIRECTOR

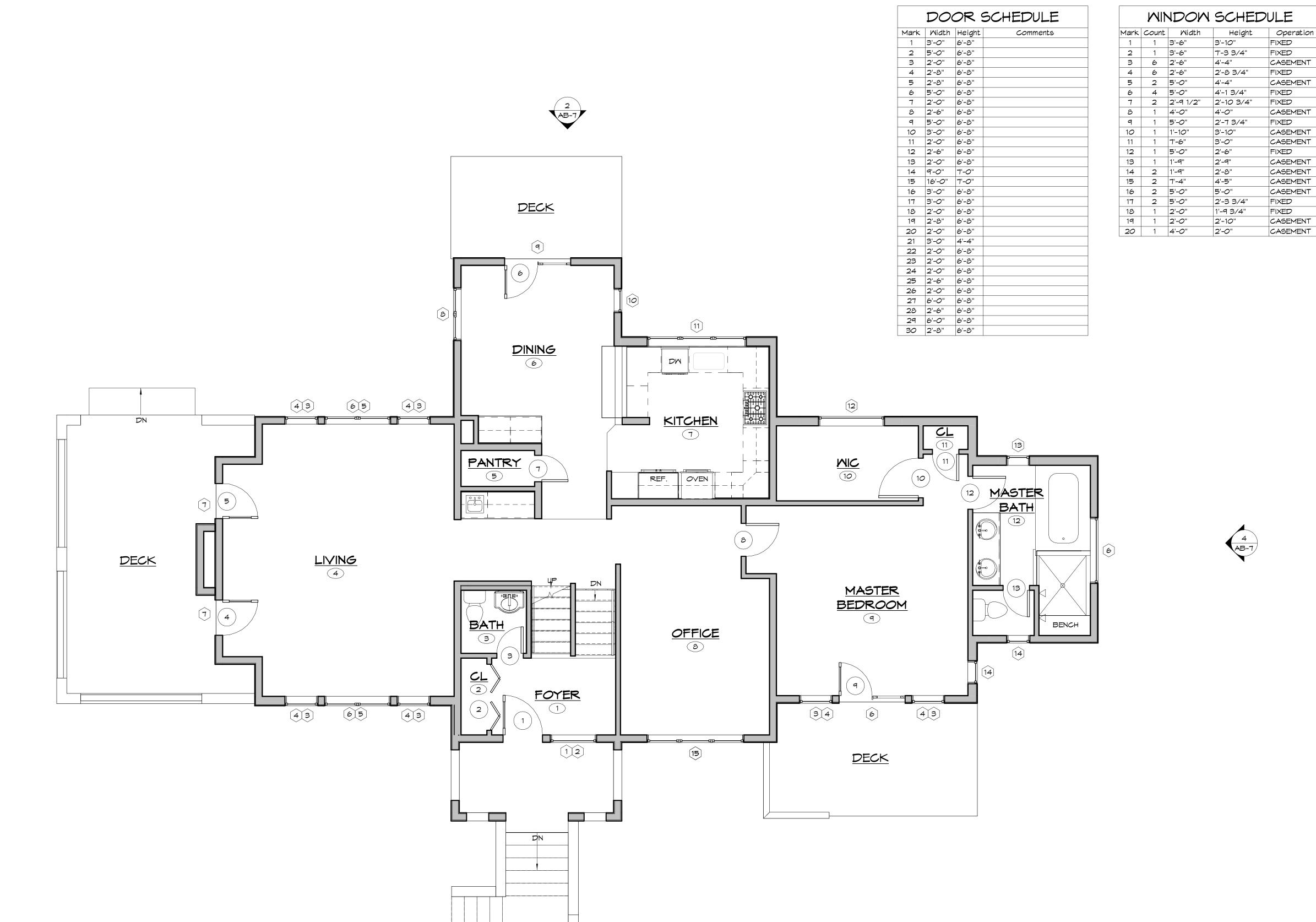
PROJECT NUMBER

SCALE

N









632

 ∞

wards,

Ed

1001150 / 05111010110	5.175	
100% SUBMISSION	SEE COVER SHI	EET

FIRST FLOOR PLAN

HL	PROJECT MANAGER
HL	PROJECT DIRECTOR
12317-1	PROJECT NUMBER
	SC ALE
RJH	DRAWN BY

AB-2

FIRST FLOOR

SCALE: 1/4" = 1'-0"

N



Ed

SECOND FLOOR PLAN

NO. ISSUES / REVISIONS

Designer

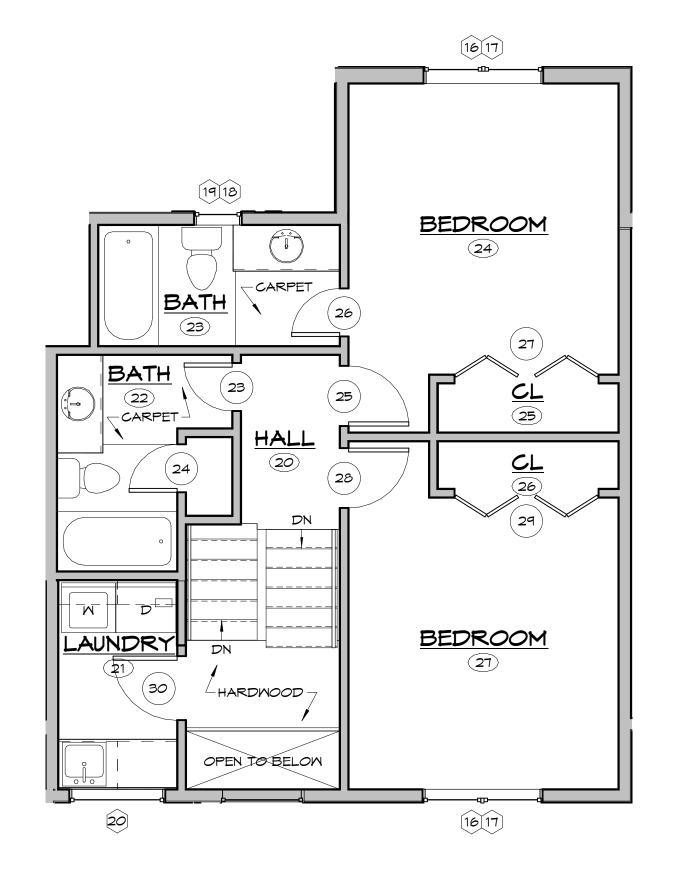
Designer

PROJECT MANAGER

PROJECT DIRECTOR

PROJECT NUMBER

SCALE





Ed

O1 100% SUBMISSION SEE COVER

NO. ISSUES / REVISIONS DATE

SHEET TITLE

BASEMENT REFLECTED CEILING PLAN

Designer

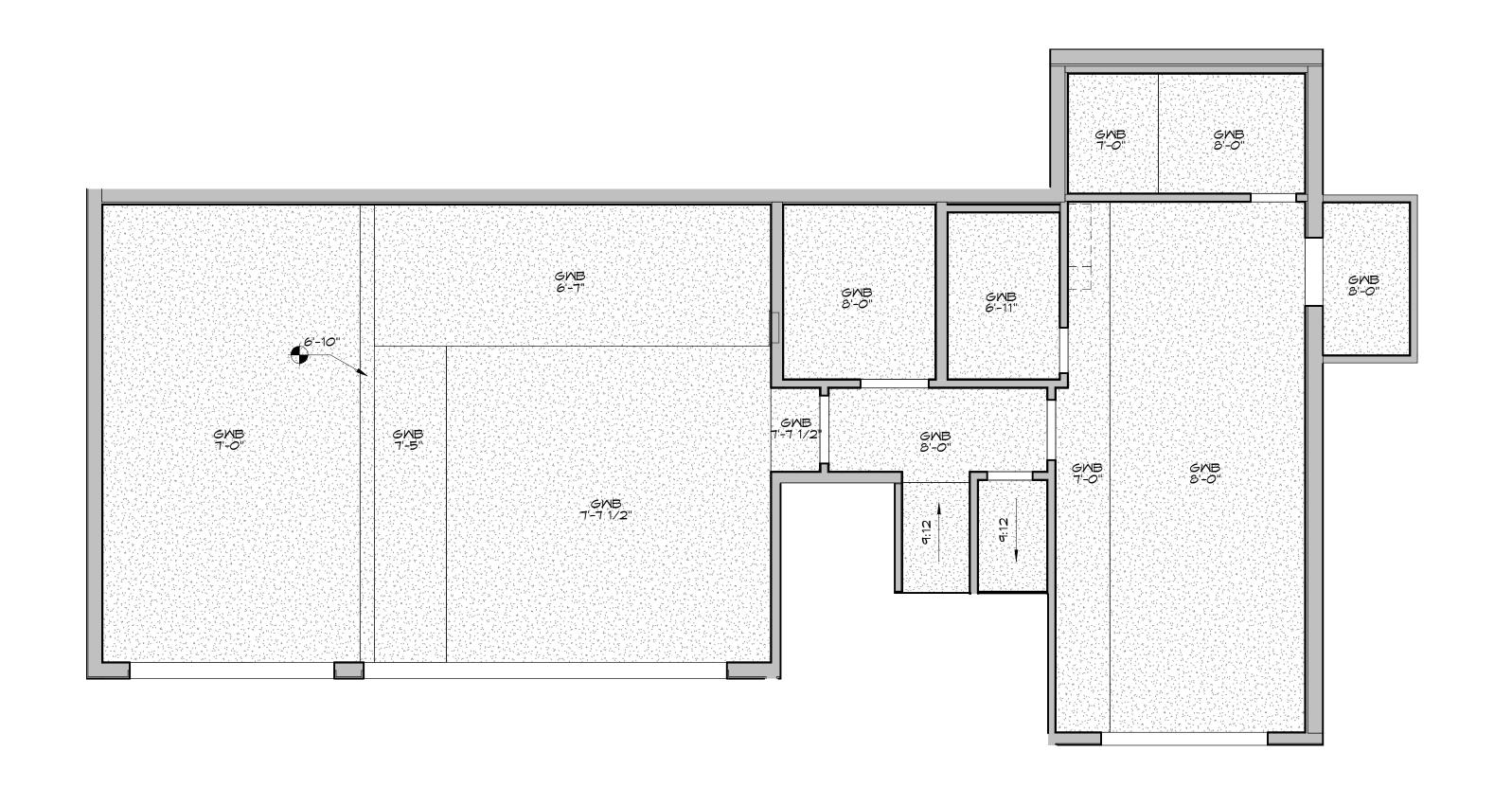
Designer


PROJECT MANAGER

PROJECT DIRECTOR

PROJECT NUMBER

SCALE





ARCHITECTURAL AS BUILT Edwards, CO 81632

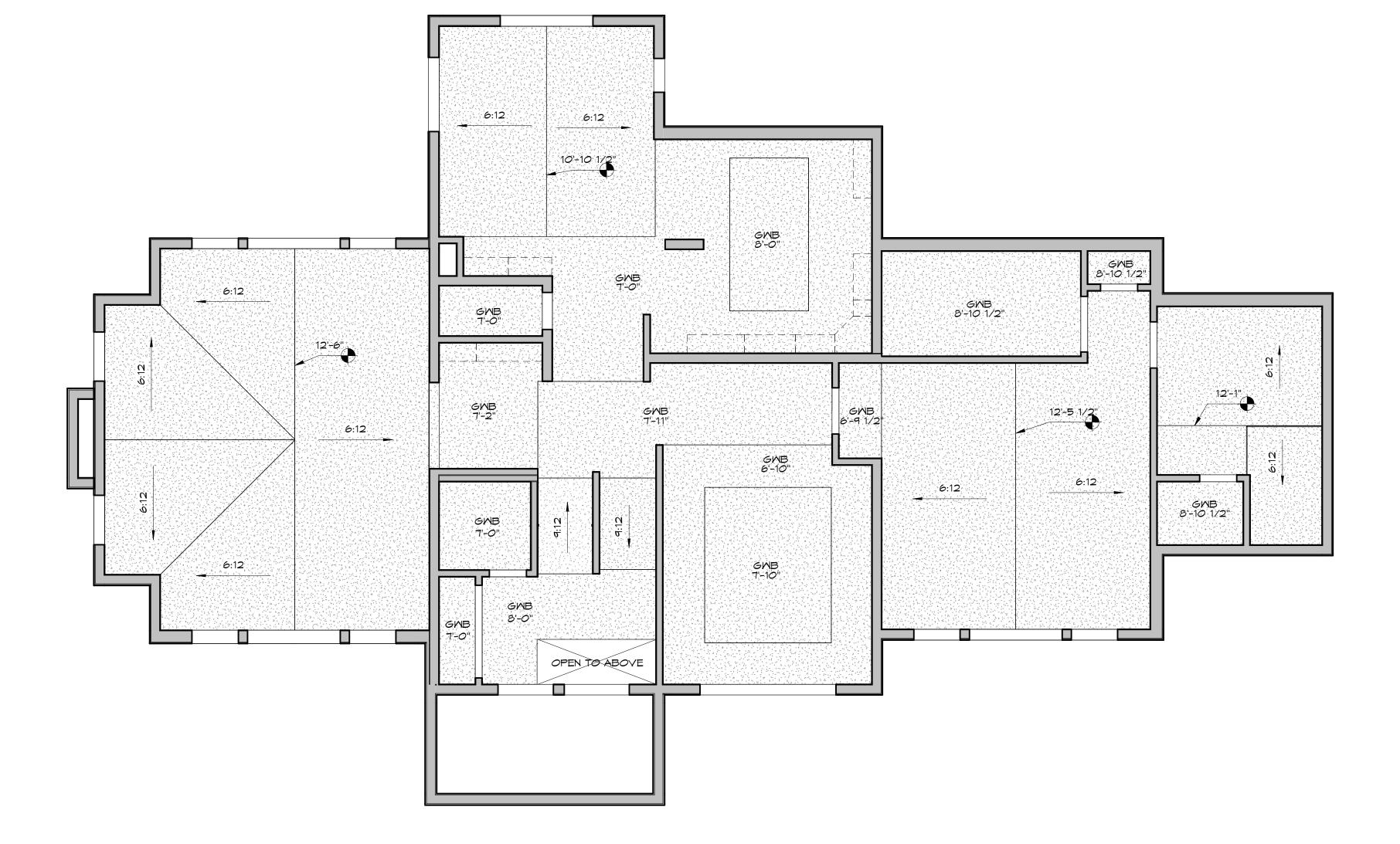
O1 100% SUBMISSION SEE COVER SHEE

NO. ISSUES / REVISIONS DATE

FIRST FLOOR REFLECTED CEILING PLAN

	SHEET NUMBER
Author	DRAWN BY
	SC ALE
12317-1	PROJECT NUMBER
Designer	PROJECT DIRECTOR
Designer	PROJECT MANAGER







Edwards,

O1 100% SUBMISSION SEE COVER SH

SECOND FLOOR REFLECTED CEILING PLAN

Designer

Designer

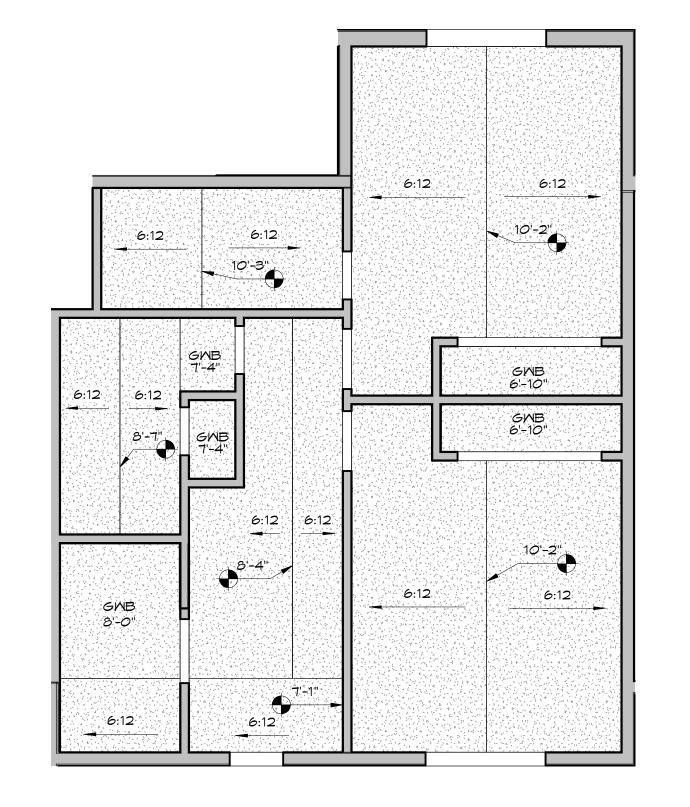
PROJECT MANAGER

PROJECT DIRECTOR

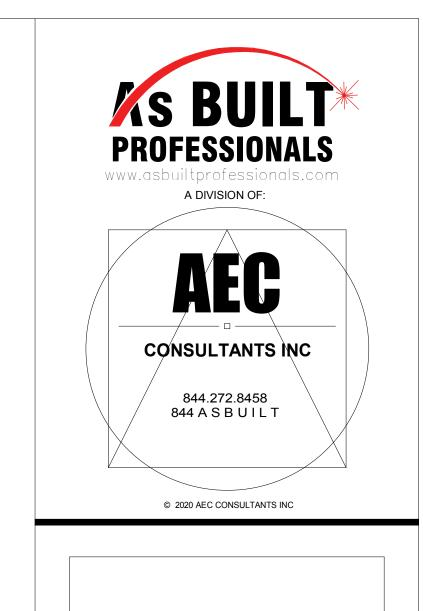
PROJECT NUMBER

SCALE

N







81632

wards,

Ed

D1 100% SUBMISSION SEE COVER SHOOL ISSUES / REVISIONS DATE

3D VIEWS

Designer

Designer

PROJECT MANAGER

PROJECT DIRECTOR

PROJECT NUMBER

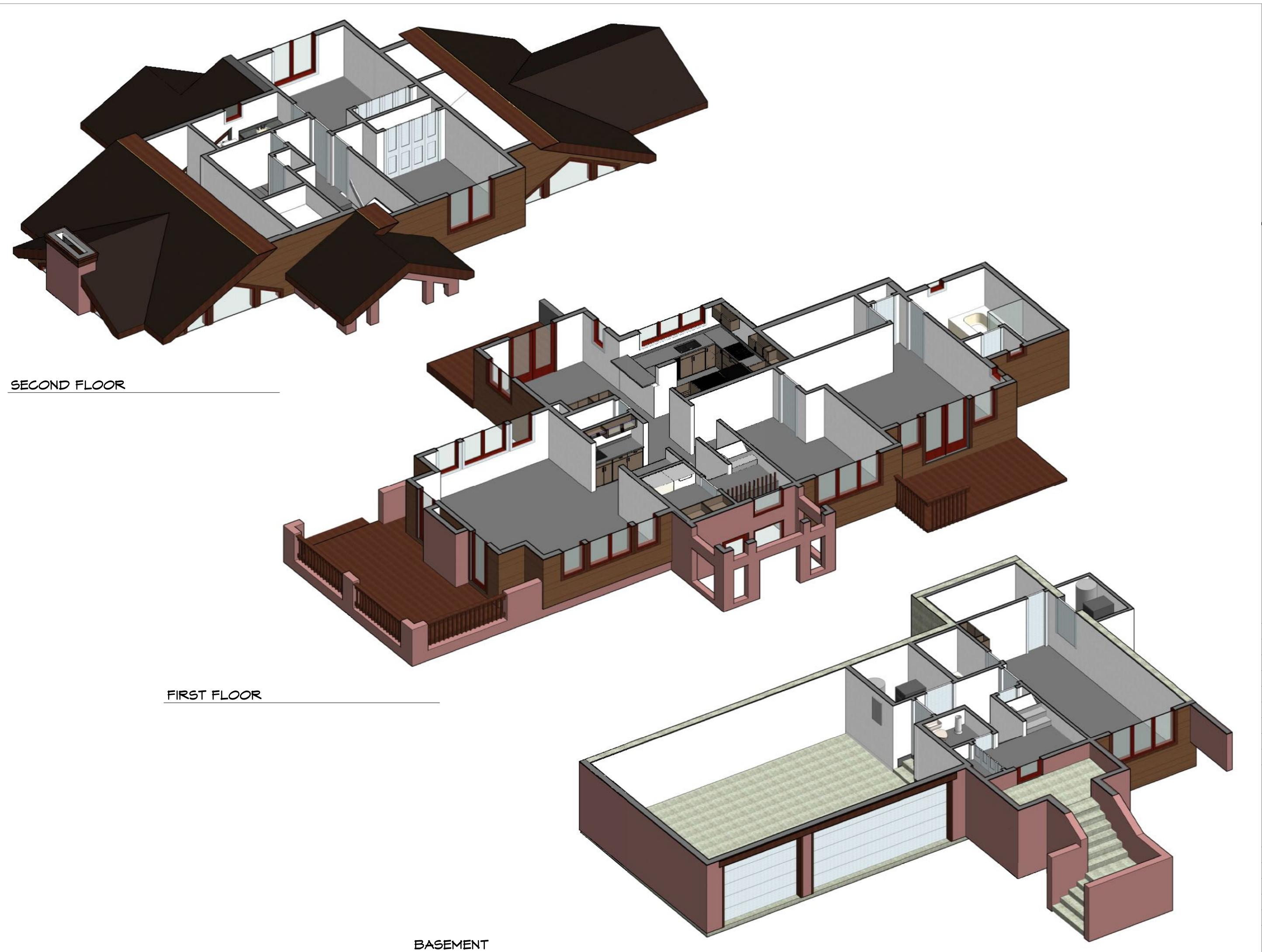
AB-8



SOUTHWEST



NORTHEAST





O1 100% SUBMISSION SEE COVER SHE

3D SECTIONS

Designer	PROJECT MANAGER
Designer	PROJECT DIRECTOR
12317-1	PROJECT NUMBER
	SC ALE